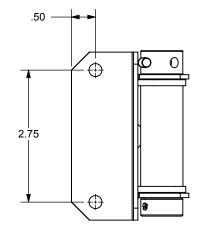


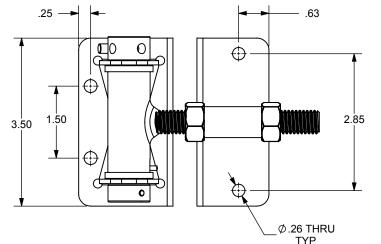
	REVISIONS							
ECR/DCR	CR/DCR REV. DESCRIPTION		DATE	APPD				
-	-	INITIAL RELEASE	5/30/14	-				
DCR-0299	1	ADD PN NW171SCP5-SSBD	8/17/15	ET				

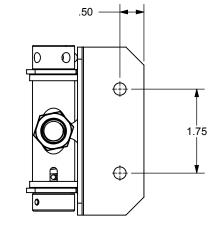
PACKAGING INSTRUCTIONS

EACH SET TO BE POLYBAGGED CONTAINING:

- (2) HINGE ASSEMBLY (WITHOUT 1. ADJUSTMENT PIN) INDIVIDUALLY POLYBAGGED.
- 2. HARDWARE POLYBAGGED CONTAINING: (16) #14 X 3/4 PAN HD PH SCREW (1) 1/4 HEX "L" ALLEN WRENCH (2) ADJUSTMENT PIN (1) INSTRUCTION CARD
- З. NW171SCP5-SSBD CONTAINS (16) #14 x 1.0" SELF DRILLING HEX FLANGE SCREWS WITH PRE-ASSEMBLED PLASTIC WASHER POLYBAGED TOGETHER IN PLACE OF THE (16) #14 x 3/4" PAN HD PH SCREWS







SIZE DWG.

A NO.

SCALE:1:2 WEIGHT:

NOTES:

- 1. PART TO HAVE A NON-ABRASIVE FINISH.
- 2. PART TO HAVE MIN. DRAFT ANGLE AS TOOLING REQUIRES.
- 3. ANY AND ALL CHANGES TO MATERIAL OR FINISH MUST BE APPROVED BY NWI.
- 4. ALL DIAMETERS TO BE CONCENTRIC WITHIN .005 UNLESS OTHERWISE SPECIFIED.
- 5. ALL CORNERS TO BE .015 MAX R OR CHAMFER OR OTHERWISE NOTED.
- 6. ALL DIMENSIONS ARE FINISHED PART DIMENSIONS. 7. POWDERCOAT FINSH BE INTERPON 600 OR NWI APPROVED EQUIVALENT.
- 8. NO FLASH ALLOWED.
- 9. REMOVE ALL BURRS, BREAK CORNERS, AND SHARP EDGES. 10. NW171SCP5-SSBD CONTAINS SV SCREWS INSTEAD OF PAN HD PH SCREW.

PART NO.	PAINT COLOR	PLASTIC COLOR	NOTES		
NW171SCP5-SSB	BLACK	BLACK			
NW171SCP5-SSW	WHITE	WHITE		DIMENSIONS ARE IN INCHES TOLERANCES:	
NW171SCP5-SSBZ	BRONZE	BLACK		FRACTIONAL±1/16" ANGULAR: MACH±1*BEND ±1* TWO PLACE DECIMAL ±0.01	
NW171SCP5-SSBZ2	BRONZE 2	BLACK		THREE PLACE DECIMAL ±0.005	
NW171SCP5-SSBZ3	BRONZE 3 ***	BLACK		THE INFORMATION CONTAINED IN THIS DRAWING IS THE SOLE PROPERTY OF	
NW171SCP5-SSBD	BLACK	BLACK	CONTAINS SV SCREWS	NATIONWIDE INDUSTRIES. ANY REPRODUCTION IN PART OR AS A WHOLE WITHOUT THE WRITTEN PERMISSION OF NATIONWIDE INDUSTRIES IS PROHIBITED.	





NW171SCP5

REV

1

SHEET 1 OF 1